Journal of Computer Science 9 (11): 1506-1513, 2013 ISSN: 1549-3636 © 2013 Science Publications doi:10.3844/jcssp.2013.1506.1513 Published Online 9 (11) 2013 (http://www.thescipub.com/jcs.toc)

# A HYBRID INTELLIGENT MODEL FOR SOFTWARE COST ESTIMATION

# <sup>1</sup>Wei Lin Du, <sup>2</sup>Luiz Fernando Capretz, <sup>2</sup>Ali Bou Nassif and <sup>3</sup>Danny Ho

<sup>1</sup>DRN e-Commerce, London, Ontario, Canada <sup>2</sup>Department of ECE, University of Western Ontario, London, Ontario, Canada <sup>3</sup>NFA Estimation Inc., Richmond Hill, Ontario, Canada

Received 2013-07-09, Revised 2013-09-22; Accepted 2013-09-28

## ABSTRACT

Accurate software development effort estimation is critical to the success of software projects. Although many techniques and algorithmic models have been developed and implemented by practitioners, accurate software development effort prediction is still a challenging endeavor in the field of software engineering, especially in handling uncertain and imprecise inputs and collinear characteristics. In this study, a hybrid intelligent model combining a neural network model integrated with fuzzy model (neuro-fuzzy model) has been used to improve the accuracy of estimating software cost. The performance of the proposed model is assessed by designing and conducting evaluation with published project and industrial data. Results have shown that the proposed model demonstrates the ability of improving the estimation accuracy by 18% based on the Mean Magnitude of Relative Error (MMRE) criterion.

Keywords: Hybrid Intelligent Model, Software Cost Estimation, Neuro-Fuzzy, Predictive Model

# **1. INTRODUCTION**

On-time delivery, budget control and high quality products are critical goals for software project management. The cost, quality and delivery of software projects are affected by the accuracy of software effort estimation (Nassif et al., 2010). Software engineering practices have specific characteristics that differentiate this field from traditional engineering. In particular, various factors affect software effort estimation in organizations and projects, including inconsistent software processes and measurement definitions in projects, substantial diversity among projects and extreme differences in product sizes. Consequently, these situations create challenges in the practice of software effort estimation, making it difficult to yield a high degree of accuracy in estimation. Many studies have focused on developing software cost estimation models and techniques. These include algorithmic models, such as COCOMO (Boehm, 1981; Briand and Wieczorek, 2002), SLIM (Putnam, 1978), SEER-SEM (Galorath and Evans, 2006), machine learning

techniques. These models and techniques have been introduced and used in the software industry. However, modeling accuracy affects the quality of estimation. Hence, these studies are aimed at improving the predictive performance of current models by introducing new techniques and methodologies.

SEER-SEM (Galorath and Evans, 2006) appeals to software practitioners because of its powerful estimation features. It has been developed with a combination of estimation functions for performing various estimations. Created specifically for software effort estimation, the SEER-SEM model was influenced by the framework of Putnam (1978). As one of the algorithmic estimation models, SEER-SEM has two main limitations on effort estimation. First, there are over fifty input parameters related to the various factors of software projects, which might increase the complexity of SEER-SEM, especially for managing the uncertainty from these inputs. Second, the specific details of SEER-SEM increase the difficulty of discovering the non-linear relationship between the parameter inputs and the corresponding outputs. Overall, these two major limitations can lead to a lower accuracy

Corresponding Author: Wei Lin Du, DRN e-Commerce, London, Ontario, Canada



in effort estimation by SEER-SEM. This research attempts to resolve the main limitation of the SEER-SEM effort estimation model. For accurately estimating software effort, neural network and fuzzy logic approaches are adopted to create a neuro-fuzzy model, which is subsequently combined with SEER-SEM. The Adaptive Neuro-Fuzzy Inference System (ANFIS) (Jang, 1993) is used as the architecture of each neuro-fuzzy sub-model.

Some researchers have used machine learning techniques to improve the accuracy of software cost estimation. This includes (Huang *et al.*, 2007; 2004) who used a neuro-fuzzy model to improve the accuracy of the COCOMO Model, other work such as (Nassif *et al.*, 2013) and (Nassif *et al.*, 2011) have been used to improve the accuracy of the Use Case Point Model using Machine Learning techniques and (Du *et al.*, 2010) who used a neural network with fuzzy logic model to improve the SEER-SEM algorithm; however, the evaluation conducted in the latter work was poor.

In this study, the proposed model is evaluated using a cross-validation technique on published industrial data. Experiments have shown that our model surpasses the SEER-SEM model by 18% based on the Mean Magnitude of Relative Error (MMRE) criterion. Our model also outperforms the SEER-SEM model using other evaluation criteria such as MdMRE, PRED (0.3), PRED (0.5) and MSE but the most significant improvement was based on the MMRE criterion.

The remainder of the study is organized as follows: Section 2 describes the proposed hybrid intelligent model. The evaluation of the model is presented in section 3. Section 4 highlights the threats that might have deteriorated the validity of our model. Finally, section 5 concludes the study.

### 2. A HYBRID INTELLIGENT MODEL FOR SEER-SEM

#### 2.1. SEER-SEM Model

The SEER-SEM model was proposed by Galorath and Evans (2006). This model was motivated by the Putnam's model (SLIM) and the COCOMO model. The main inputs and outputs of the SEER-SEM model are depicted in **Fig. 1**.

The SEER-SEM effort estimation is calculated by the following equation:

$$E = 0.393469 \times k$$

where, E is the development effort in persons-year and K is the total Life-cycle effort including development and maintenance (in person-years). K is directly proportional to staffing complexity and software size (KLOC) and inversely proportional to the effective technology used to develop the project.

#### 2.2. Neuro-Fuzzy Model

The structure of the hybrid model used in this study is composed of inputs related to SEER-SEM algorithm, a neuro-fuzzy bank, corresponding values of inputs, an algorithmic model (SEER-SEM in this case, but any algorithmic model can fit here) and outputs for effort estimation. The algorithmic model with the neuro-fuzzy bank can be considered as the major parts of the proposed model. The inputs of the proposed model are rating levels, which can be linguistic terms such as Low, Nominal, or High or continuous values. The main structure of the proposed model is depicted in **Fig. 2**.

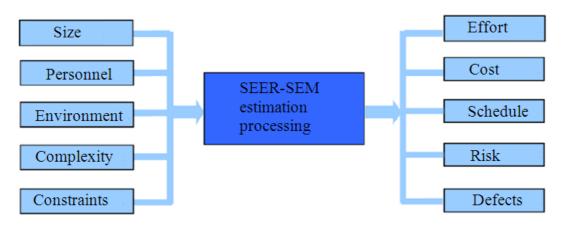


Fig. 1. Inputs and Outputs of the SEER-SEM Model



Wei Lin Du et al. / Journal of Computer Science 9 (11): 1506-1513, 2013

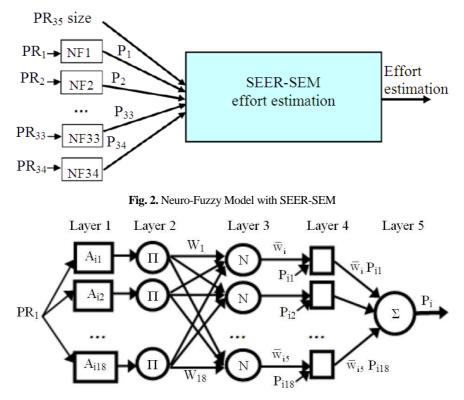


Fig. 3. NFi model

		he SEER-SEM i els as shown in <b>I</b>	ACAP	VLo- VLo	VLo	ACAP	
3.	MODEL E	VALUATIO	DN		Low Nom Hi	Low Nom Hi	
After inc	corporating the	e neuro-fuzzy	model with		VHi	VHi	
	-	ious section, el by using ind		AEXP	VLo	VLo <i>Low</i>	APEX
data points.	In our research	n, 99 project d	ata points are		Low	Nom	
used to train	and test the p	performance of	the proposed		Nom	Hi	
model. Amor	ng them, 93 p	ublished NASA	A project data		Hi	VHi	
points are f	rom 6 center	s and categor	ized to three		VHi		
development	modes:	embedded, c	organic and	PCAP	VLo-	PCAP	
semidetached	l. The rest ar	e 6 industrial	project data		VLo	VLo	
points (Panl	ilio-Yap and	Ho, 1994). C	COCOMO 81		Low	Low	
projects wer	e transformed	to COCOM	O II then to		Nom	Nom	
SEER-SEM.	The match	ing between	SEER-SEM		Hi	Hi	
parameters	and COCOM	O drivers is	depicted in		VHi	VHi	
Appendix A.			-	LEXP	VLo	VLo	LTEX
					Low	Low	
APPENDIX	A:				Nom	Nom	
					Hi		
Parameters	SEER-SEM	COCOMO	Drivers/		VHi	Hi	
	Rating	Rating	Factors		XHi	VHi	



Wei Lin Du et al. / Journal of Computer Science 9 (11): 1506-1513, 201	13
--	----

DEXP	VLo	VLo	PLEX		Hi	VHi	
	Low	Low				XHi	
	Nom	Nom		MEMC	Nom	Nom	STOR
	Hi				Hi	Hi	
	VHi	Hi			VHi	VHi	
	XHi	VHi			XHi	XHi	
TEXP	VLo	VLo	PLEX	TIMC	Nom	Nom, Hi	TIME
	Low	Low			Hi	VHi	
	Nom	Nom			VHi	XHi	
	Hi				XHi	<b>.</b>	
	VHi	Hi			Low	Low	
	XHi	VHi			Nom	Nom	
MODP	VLo		PMAT	<b>a</b>	Nom+		
	Low	VLo		Staffing	VLo	VLo	CPLX
	Nom	Low			Hi	Hi	
	Hi	Nom			VHi	VHi	
	VHi	Hi, VHi, XHi			VHi+	****	
TOOL	VLo	VLo	TOOL		XHi	XHi	
TOOL	Low	Lo	TOOL	TURN	VLo	Low	TURN
	Nom	Nom		01 . 1	<u>`</u>		(COCOMO
	Nom+	Nom		81 cost driv	,	N.	
	Hi	Hi			Low, Nom	Nom	
	Hi+	111			Hi, VHi	Hi	
	HI+ VHi	VHi		DOM	T	VHi	X / X / X / X /
мшт			CITE	DSVL	Low	Low	VMVH
MULT	Nom	VHi, XHi	SITE	97 Cast Da	·		(COCOMO
	Hi	Nom, Hi		87 Cost Dr	,	Nam	
	VHi	Low			Nom Hi	Nom Hi	
	XHi	VLo			VHi	VHi	
DSVL					EHi	VIII	
TSVL	Low		PVOL	TSVL	Low	Low	VMVT
	Nom	Low		ISVL	LOW	LOW	(COCOMO
	Hi	Nom		87 Cost Dr	ivor)		
	VHi	Hi		o/ Cost Di	Nom	Nom	
	XHi	VHi			Hi	Hi	
SPEC	VLo	VLo	RELY		VHi	VHi	
	Low	Low			EHi	VIII	
	Nom	Nom			LIII		
	Hi	Hi		То осог	as the economic	, of the man	and model we
	VHi	VHi					osed model, we teria used in
REUS	V 1 11	Low	RUSE				
KLU5	Nom		RUSE	software estimation which are PRED(x) and MSE.			KE, MUMKE,
	Nom	Nom				w common o	ritarian usad to
	Hi	Hi					riterion used to s (Briand <i>et al.</i> ,
	VHi	VHi					(MRE) for each
	XHi)	XHi			i can be obtain		(wire) for each
APPL		VLo	CPLX	00501 vali01		cu as.	
	Low	Low			A . 150		766
		Nom		Ν	$IRE_i = \frac{ ActualEff }{2}$	ort <sub>i</sub> - Predicted I	LIIOR
	Nom	Hi			1	Acutal Effort <sub>i</sub>	



MMRE can be achieved through averaging the summation of MRE over N observations:

$$MMRE_{i} = \frac{1}{N} \sum_{i=1}^{N} MRE_{i}$$

MMRE is a common method used for evaluation prediction models; however, this method has been criticized by others such as (Foss *et al.*, 2003; Shepperd and Schofield, 1997; Myrtveit and Stensrud, 2012). For this reason, we used a statistical significant test to compare between the median of two samples based on the residuals. Since the residuals were not normally distributed, the non-parametric statistical test Mann-Whitney U has been used to assess the statistical significance between different prediction models.

MdMRE: One of the disadvantages of the MRE is that it is sensitive to outliers. MdMRE has been used as another criterion because it is less sensitive to outliers:

$$MdMRE = median(MRWE_i)$$

PRED(x): The prediction level (PRED) is used as a complimentary criterion to MMRE. PRED calculates the ratio of a project's MMRE that falls into the selected range (x) out of the total projects.

PRED (x) can be described as:

$$PRED(x) = \frac{k}{n}$$

where, k is the number of projects where MREi  $\leq x$  and n is the total number of observations. In this work, PRED (0.30) and PRED (0.50) have been used.

MSE: The Mean Squared Error (MSE) is the mean of the square of the differences between the actual and the predicted efforts:

$$MSE = \frac{\sum_{i=1}^{N} (Actual_Effort_i - Estimated_Effort)^2}{N}$$

The estimation accuracy is directly proportional to PRED (x) and inversely proportional to MMRE, MdMRE and MSE.

Experiments were conducted using the crossvalidation technique to compare the original SEER-



SEM model with the proposed neuro-fuzzy model Fig. 2. The inputs of the models are software size and a set of parameters as explained in Section 2. The output of the models is software effort. The results of the evaluation criteria (MMRE, MdMRE, PRED and MSE), as well as the Mann-Whitney U test are reported in Table 1. The interval plot at 95% confidence level of the MMRE and the Boxplot are shown in Fig. 4 and 5, respectively.

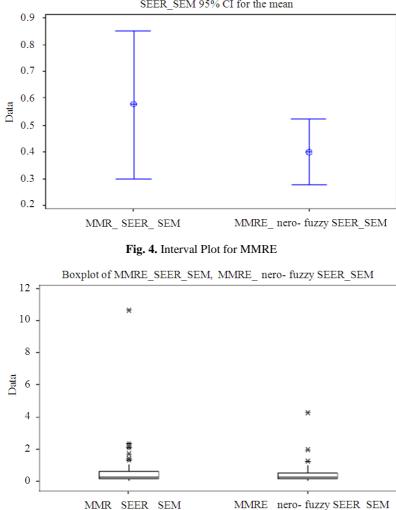
**Table 1** show that the proposed neuro-fuzzy SEER-SEM model improves the original SEER-SEM model by 18% based on the MMRE criterion. Moreover, the values of MdMRE, PRED (30) and PRED (50) have been improved by 2, 3 and 5%, respectively. Furthermore, we see significant improvement in the original SEER-SEM based on the MSE criterion. To better evaluate the significance of the proposed neuro-fuzzy SEER-SEM model, the Mann-Whitney U test was used. The p value reported is 0.0183. This indicates that the proposed model is significant at the 95% confidence level.

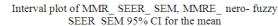
Figure 4 and 5 also confirm the significance of the proposed model. Figure 4 shows the interval plot of the MMRE for both models. The centre of the interval represents the MMRE value. Upper and lower edges represent the maximum and minimum values at 95% confidence interval. Regarding interval plots, the shorter the width of the interval is, the better the model. This shows that the prediction accuracy of the proposed neuro-fuzzy SEER-SEM is better than the original SEER-SEM model. In Fig. 5 we see that in the SEER-SEM model, there are more points outside the Boxplot upper bound. This indicates that the neuro-fuzzy model is better.

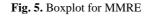
#### 3.1. Threats to Validity

One of the main threats that might have affected the validity of this study is the scarce of the projects with SEER-SEM parameters. This is because SEER-SEM is a proprietary tool and SEER-SEM projects are not available online. For this reason, COCOMO projects were transformed to SEER-SEM and this indeed deteriorated the quality of the projects. Another threat we have encountered was the limited number of the projects used in this investigation. The accuracy of the model would have increased if the number of the projects was greater.

Table 1. Results of the model evaluation						
	MMRE	MdMRE	PRED (0.30)	PRED (0.50)	MSE	Mann-Whitney U (p value)
SEER-SEM	0.57	0.27	52	66.25	287180	0.0183
Neuro-fuzzy	0.39	0.24	55	71.25	261332	
SEER-SEM						
Improvement	18%	3%	3%	5%	25848	







## **4. CONCLUSION**

Software engineering practitioners have always pursued the accuracy of software effort estimation for reducing costs, avoiding management risks and achieving timely delivery. Through the continuous endeavor of researchers, various models and methodologies have been developed and introduced in software effort estimation. The main techniques adopted for effort estimation are briefly introduced in this article; these models are classified as experience-based, learning-oriented, model-based, regression-based and composite techniques. Although many methodologies have been developed and adopted by practitioners,



several significant difficulties still exist during software effort estimation, including the non-linear relationship between software size and estimation factors as well as the fact that software processes and techniques are evolving rapidly.

One of the techniques used by software effort estimation is soft computing, which assists in improving the estimation performance with its attractive and unique features. Specifically, fuzzy logic and neural networks are capable of effectively dealing with imprecise and uncertain information in addition to the complex, nonlinear relationships of parameters. However, there are also shortcomings to the use of fuzzy logic and neural networks. For instance, a fuzzy system with a significant amount of complex rules cannot necessarily guarantee that the results will be meaningful and the if-then rules are not adequately flexible for dealing with external changes. Moreover, neural networks contain the inherent feature of operating like a "black box", which makes it difficult to prove that the model is working to the expectations of users. Thus, the neuro-fuzzy approach contains the advantages of fuzzy logic and neural networks as well as limits the disadvantages of these two techniques.

The proposed framework in this study is a combination of the machine-learning technique and the algorithmic effort estimation model, SEER-SEM. This framework is based on the unique architecture of the neuro-fuzzy model; in particular, ANFIS is a neuro-fuzzy technique adopted by the model. The neuro-fuzzy features of the model provide it with the advantages of strong adaptability with the capability of learning, less sensitivity for imprecise and uncertain inputs and strong knowledge integration. On the whole, these techniques provide a good generalization for the proposed estimation model.

The aims of this research are to evaluate the prediction performance of the proposed neuro-fuzzy model with SEER-SEM in software estimation practices and to apply the proposed architecture that combines the neuro-fuzzy technique with different algorithmic models. Overall, the evaluation results indicate that estimation with our proposed neuro-fuzzy model containing SEER-SEM is more efficient than the estimation results that only use the SEER-SEM algorithm.

In this study, four different evaluation criteria have been used. These include the MMRE, MdMRE, PRED and MSE. Results show that the proposed model outperforms the original SEER-SEM model in the four criteria. The non-parametric Mann-Whitney U test was also used and results show that the proposed model is statistically significant at 95% confidence level. Although several studies have already attempted to improve the general soft computing framework, there is still room for future work. First, the algorithm of the SEER-SEM effort estimation model is more complex than that of the COCOMO model. Prior research that combines neuro-fuzzy techniques with the COCOMO model demonstrates greater improvements in the prediction performance. Hence, the proposed general soft computing framework should be evaluated with other complex algorithms. Secondly, the datasets in our research are not from the original projects whose estimations are performed by SEER-SEM. When the SEER-SEM estimation datasets are available, more cases can be completed effectively for evaluating the performance of the neuro-fuzzy model.

In summary, this research demonstrates that combining the neuro-fuzzy model with the SEER-SEM effort estimation algorithm produces unique characteristics and performance improvements. Effort estimation using this framework is a good reference for the other popular estimation algorithmic models.

#### **5. REFERENCES**

- Boehm, B.W., 1981. Software Engineering Economics. 1st Edn., Prentice-Hall, Englewood Cliffs, ISBN-10: 0138221227, pp: 767.
- Briand, L.C. and I. Wieczorek, 2002. Resource estimation in software engineering. Encyclopedia Softw. Eng., 2: 1160-1196. DOI: 10.1002/0471028959.sof282
- Briand, L.C., K.E. Emam, D. Surmann and I. Wieczorek, 1999. An assessment and comparison of common software cost estimation modeling techniques. Proceedings of the 21st International Conference on Software Engineering, May 16-22, ACM Press, New York, USA., pp: 313-322. DOI: 10.1145/302405.302647
- Du, W.L., D. Ho and L.F. Capretz, 2010. Improving software effort estimation using neuro-fuzzy model with SEER-SEM. Global J. Comput. Sci. Technol., 10: 52-64.
- Foss, T., E. Stensrud, B. Kitchenham and I. Myrtveit, 2003. A simulation study of the model evaluation criterion MMRE. IEEE Trans. Software Eng., 29: 985-995. DOI: 10.1109/TSE.2003.1245300
- Galorath, D.D. and M.W. Evans, 2006. Software Sizing, Estimation and Risk Management. 1st Edn., Taylor and Francis, Boca Raton, Florida, ISBN-10: 0849335930, 576.



- Huang, X., D. Ho, J. Ren and L.F. Capretz, 2004. A neurofuzzy tool for software estimation. Proceedings of the 20th IEEE International Conference on Software Maintenance, Sept. 11-14, IEEE Xplore Press, pp: 520-525. DOI: 10.1109/ICSM.2004.1357862
- Huang, X., D. Ho, J. Ren, L.F. Capretz, 2007. Improving the COCOMO model using a neuro-fuzzy approach. Applied Soft Comput., 7: 29-40. DOI: 10.1016/j.asoc.2005.06.007
- Jang, J.R., 1993. ANFIS: Adaptive-network-based fuzzy inference system. IEEE Trans. Syst. Man Cybernetics, 23: 665-685. DOI: 10.1109/21.256541
- Myrtveit, I. and E. Stensrud, 2012. Validity and reliability of evaluation procedures in comparative studies of effort prediction models. Empirical Software Eng., 17: 23-33. DOI: 10.1007/s10664-011-9183-7
- Nassif, A.B., D. Ho and L.F. Capretz, 2013. Towards an early software estimation using log-linear regression and a multilayer perceptron model. J. Syst. Software, 86: 144-160. DOI: 10.1016/j.jss.2012.07.050
- Nassif, A.B., L.F. Capretz and D. Ho, 2010. Software estimation in the early stages of the software life cycle. Proceedings of the International Conference on Emerging Trends in Computer Science, Communications and Information Technology Nanded, Jan. 9-11, Maharashtra, India, pp: 5-13.

- Nassif, A.B., L.F. Capretz and D. Ho, 2011. Estimating Software Effort Based on Use Case Point Model Using Sugeno Fuzzy Inference System. Proceedings of the 23rd IEEE International Conference on Tools with Artificial Intelligence, Nov. 7-9, IEEE Xplore Press, Boca Raton, pp: 393-398. DOI: 10.1109/ICTAI.2011.64
- Panlilio-Yap, N. and D. Ho, 1994. Deploying Software Es-timation Technology and Tools: The IBM SWS To-ronto Lab Experience. University of Southern Cali-Fornia, Los Angeles.
- Putnam, L.H., 1978. A General empirical solution to the macro software sizing and estimating problem. IEEE Trans. Software Eng., 4: 345-361. DOI: 10.1109/TSE.1978.231521
- Shepperd, M. and C. Schofield, 1997. Estimating software project effort using analogies. IEEE Trans. Software Eng., 23: 736-743. DOI: 10.1109/32.637387

